

Information Resources for Residents at LLUH

A QUICK GUIDE TO ACCESS OF AVAILABLE RESOURCES

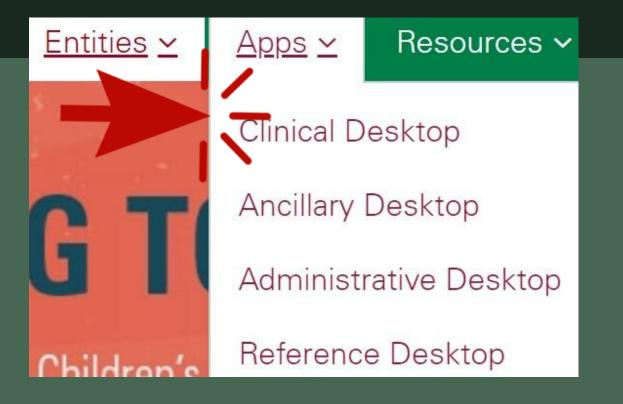





WEBSITE library.llu.edu **LIBRARY HOURS** https://library.llu.edu/hours **CONTACT INFO** https://libguides.llu.edu/contact

GETTING TO THE RESOURCES: POINT OF CARE TOOLS

ONE PORTAL > APPS > CLINICAL DESKTOP



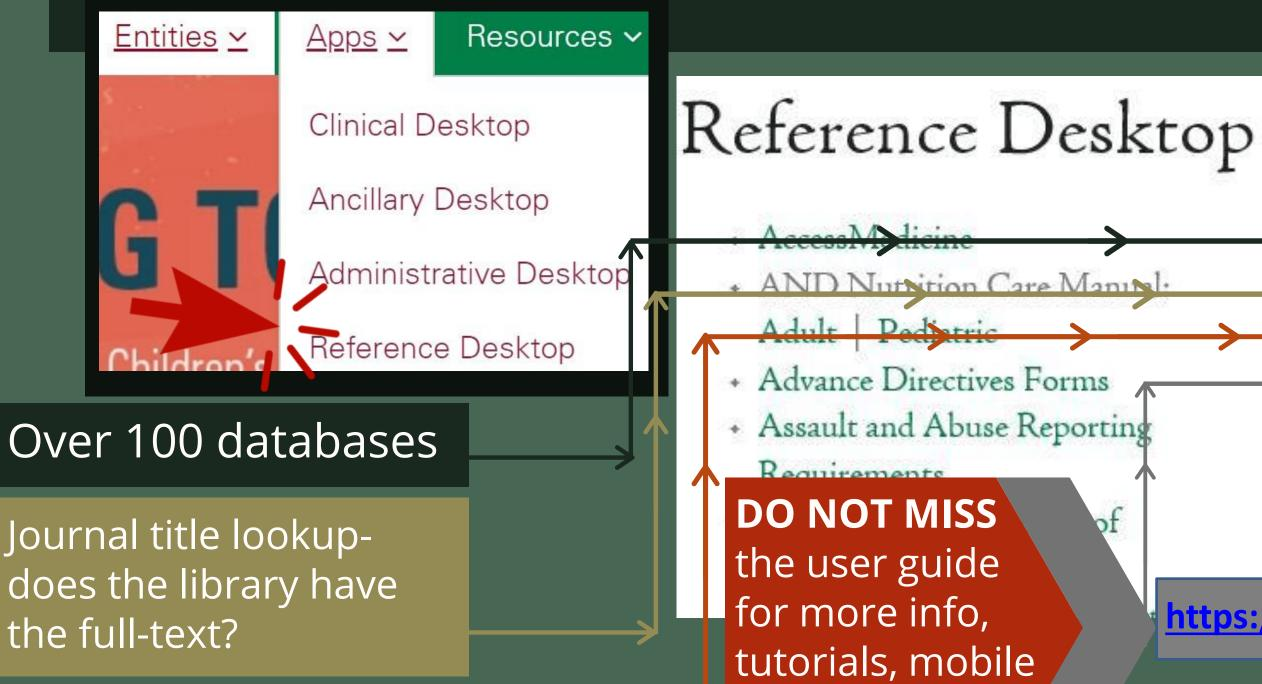
The library manages and supports all but 3 point of care tools (Lexi-Comp, Cytotoxic/Hazardous Meds, Sanford Guide). Please contact us if you need assistance.



GETTING TO THE RESOURCES: DATABASES, JOURNALS, & MORE

ONE PORTAL > APPS > REFERENCE DESKTOP

apps, and more



Books/ebooks lookup

1	+ LLU Libraries Databases
	 LLU Libraries Journal Portal
\rightarrow	+ LLU Libraries Online Catalog
	LLU Libraries User Guide for
8	Clinicians
	 London Medical Database
	 Malignant Hyperthermia
	Information



FOR OFF-CAMPUS ACCESS

SUBMIT A REGISTRATION FORM

https://catalog.llu.edu/apps/CAS/resources/patroninfo.html

ACCESS RESOURCES FROM LIBRARY WEBSITE:

library.llu.edu

ces/patroninfo.html ARY WEBSITE:

THE BEST RESOURCE IN THE LIBRARY **IS A LIBRARIAN**

Please don't hesitate to reach out with any questions, research help, and any information needs.

CONTACT INFO

https://libguides.llu.edu/contact