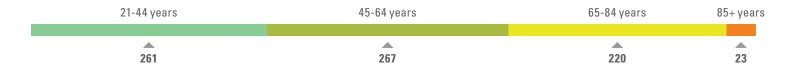
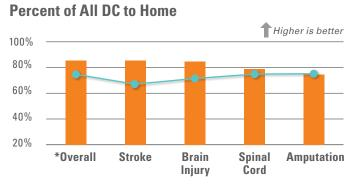
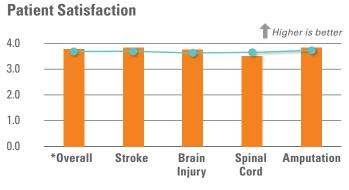
## Acute Inpatient Rehabilitation FACTS and FIGURES 2023

## **Age Group > Number of Patients**

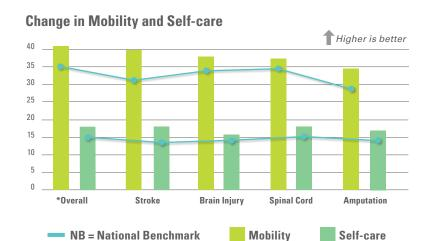




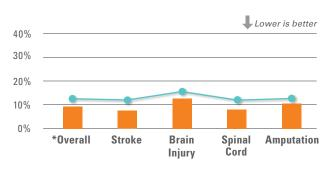


Loma Linda University Medical Center

NB = National Benchmark



## **Percent of Unplanned Transfers to Acute**



Total Discharges 771

655 Number of persons achieved predicted outcomes





Average Length of Stay



Stroke



Traumatic Brain Injury



Non-traumatic Brain Injury



Traumatic Spinal Cord Injury

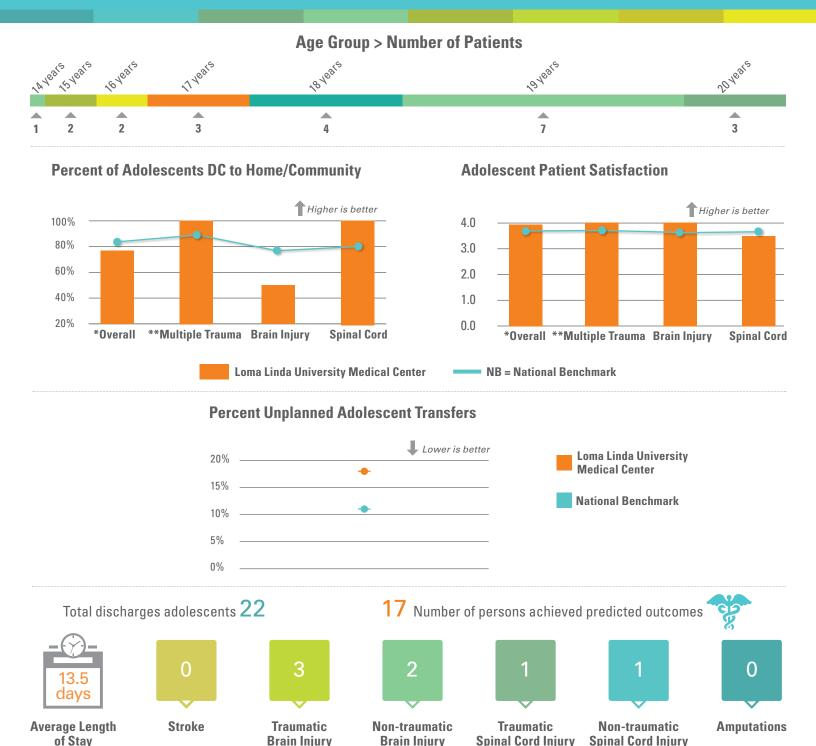


Non-traumatic Spinal Cord Injury



**Amputations** 

## Adolescent Acute Inpatient Rehabilitation FACTS and FIGURES 2023



<sup>\*\*</sup>Overall includes stroke, brain injury, spinal cord injury and amputation, as well as, but is not limited to: multiple trauma, joint replacement, medical deconditioning, back surgery, transplant, etc.

Our average therapy runs three hours per day, five days a week, which includes physical therapy, occupational therapy and speech-language pathology, if indicated. Weekend therapies are also part of our program.

Diagnostic imaging, laboratory and pharmacy services are provided on site.

of Stay

<sup>\*\*</sup>Multiple Trauma includes traumatic and non-traumatic brain injury, as well as traumatic and non-traumatic spinal cord injury.